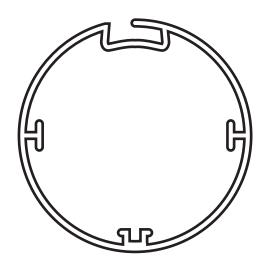


• Used for the LT 30 12V DC motorized shades

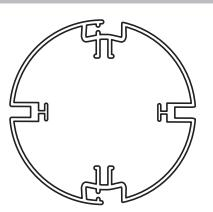
- 1-1/2" Extruded Tube:
- Used for LT 30 12V DC or Sonesse 30 24V DC motorized shades

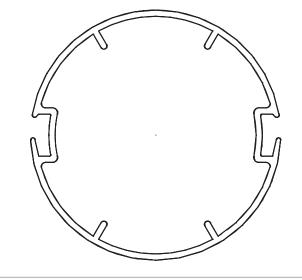


- 2-3/8" (60mm) Extruded Tube:
- Used for linked shades
- Used with Sonesse 50 or LT 50 120V AC motorized shades

Tube size will be determined by manufacturer based on window size and fabric selection.

	Motorized Tubes				
- 	Project:			Date:	
	Drawing #			Scale: Not to Scale	
Solar Shades, LLC.	EcoGreenSol	en Sola larShades.com • F		-	



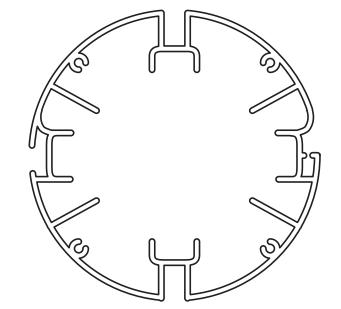




- 3-1/8" (80mm) Extruded Tube:
- Used with Sonesse 50 or LT 50 120V AC motorized shades

- 3-15/16" (100mm) Extruded Tube:
- Used with Sonesse 50 or LT 50 120V AC motorized shades

- 5-1/8" (130mm) Extruded Tube:
- Used with LT 50 120V AC



Tube size will be determined by manufacturer based on window size and fabric selection.

	Motorized Tubes					
11 * * * 11	Project:			Date:		
	Drawing #.			Scale: Not to Scale		
Solar Shades, LLC.		en Sola larShades.com • F		-		